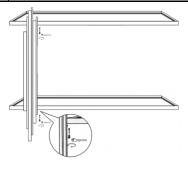


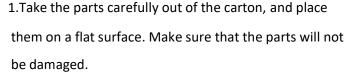
ASSEMBLY INSTRUCTIONS

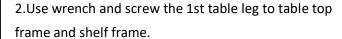
Assembly Instruction

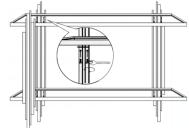
STYLE: 22992

Parts list			Hard	ware list	
Α	GLASS TOP	1PC	SCRE	W (size: M6X15MM)	16PCS
В	GLASS SHELF	1PC	WRE	NCH	1PC
С	METAL TABLE TOP FRAME	1PC			
D	METAL SHELF FRAME	1PC			
Ε	METAL TABLE LGE	4PCS			

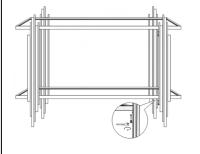




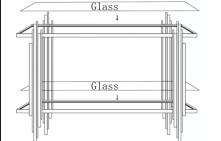




- 3.Use wrench and screw the 2nd table leg to table top frame and shelf frame.
- 4.Use wrench and screw the 3rd table leg to table top frame and shelf frame.



5. Use wrench and screw the 4th table leg to table top frame and shelf frame.



6. Place glass on top and shelf.

To Clean, wipe with soft dry cloth. Finished.